



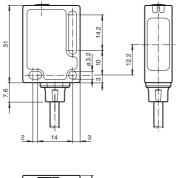


C€





Dimensions





Model Number

ML7-54-G/25/33/115/136 3M

Retroreflective sensor with fixed cable

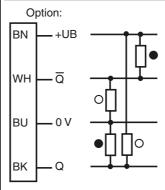
Features

- Reliable sensor for standard applications
- Miniature design with versatile mounting options
- Reliable recognition of reflective objects and clear glass
- Two machines in one: clear object detection or reflection operating mode with long range
- TEACH-IN switch for setting the contrast detection levels
- Automatic adjustment in case of soiling in contrast detection mode
- · Certified by ECOLAB

Product information

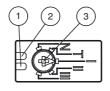
Small, robust, effective, and reliable - these are the properties of the ML7 sensor series. Due to their small size, number of versions, and two different lens positions, they are particularly suited for installation in tight spaces. The robust design and high quality of Pepperl+Fuchs mean they can also be used under harsh environmental conditions. The efficient technology, switching frequencies up to 1000 Hz, high resistance to ambient light, and 4-in-1 output make the series suitable for non-contact object detection.

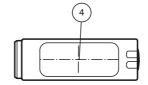
Electrical connection



- O = Light on
- = Dark on

Indicators/operating means





1	Operating display	green
2	Signal display	yellow
3	Teach-In	
4	Optical center	



Technical data		
General specifications		
Effective detection range		0 3.5 m in TEACH mode 0 5.7 m at switch position "N"
Reflector distance		0 3.5 m in TEACH mode 0 5.7 m at switch position "N"
Threshold detection range		7.6 m
Reference target		H85-2 reflector
Light source		LED
Light type		modulated visible red light, 660 nm
Polarization filter		yes
Angle deviation		max. ± 1°
Diameter of the light spot		approx. 40 mm at detection range 1 m
Angle of divergence		1.7 °
Ambient light limit		40000 Lux
Functional safety related para	ameters	
MTTF _d		980 a
Mission Time (T _M)		20 a
Diagnostic Coverage (DC)		0 %
Indicators/operating means		
Operation indicator		LED green, statically lit Power on , Undervoltage indicator: Green LED, pulsing (approx. 0.8 Hz) , short-circuit : LED green flashing (approx. 4 Hz)
Function indicator		LED yellow: switching state; Stability control; Teach-In
Control elements		5-step switch for setting the contrast detection levels.
Contrast detection levels		10 % - clean, water filled PET bottles 18 % - clear glass bottles 40 % - colored glass or opaque materials adjustable due to Teach-In switch
Electrical specifications		
Operating voltage	U _B	10 30 V DC
Ripple		max. 10 %
No-load supply current	I ₀	< 20 mA at 24 V DC
Output		
Switching type		light on
Signal output		2 push-pull (4 in 1) outputs, complementary, short-circuit proof, reverse polarity protected
Switching voltage		max. 30 V DC
Switching current		max. 100 mA
Switching frequency	f	1 kHz
Response time		500 μs
Conformity		
Product standard		EN 60947-5-2
Ambient conditions		
Ambient temperature		-20 60 °C (-4 140 °F)
Storage temperature		-40 75 °C (-40 167 °F)
Mechanical specifications		
Housing width		11 mm
Housing height		31 mm
Housing depth		23 mm
Degree of protection		IP67 / IP69K
Connection		3 m fixed cable
Material		
Housing		PC (glass-fiber-reinforced Makrolon)
Optical face		PMMA
Mass		50 g
Approvals and certificates		
Protection class		II, rated voltage ≤ 50 V AC with pollution degree 1-2 according to IEC 60664-1 functional insulation acc. to DIN EN 50178
UL approval		cULus
000		000

Accessories

Montagekit OMH-ML7-01

Mounting set consisting of bracket OMH-ML-01 sheet OMH-ML7-03, and fastening material

Montagekit OMH-ML7-02

Mounting set consisting of bracket OMH-ML-02 sheet OMH-ML7-03, and fastening material

OMH-ML7-01

Mounting aid for ML7 and ML8 series, Mounting bracket

OMH-ML7-02

Mounting aid for ML7 and ML8 series, Mounting bracket

OMH-ML7-03

Mounting aid for ML7 and ML8 series, Fixing plate

REF-MH23-2

Reflector with Micro-structure, rectangular 23 mm x 14 mm, diagonal mounting hole

ORR50G

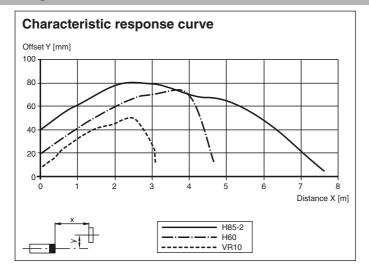
Reflector, rectangular 50.9 mm x 60.9 mm, mounting holes, fixing strap and polarization filter

Other suitable accessories can be found at www.pepperl-fuchs.com

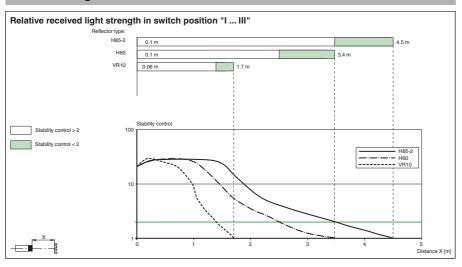
CCC approval

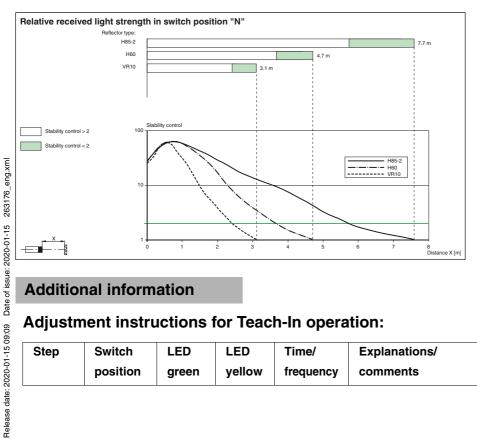
CCC approval / marking not required for products rated ≤36 V

Curves/Diagrams



Curves/Diagrams





Additional information

Adjustment instructions for Teach-In operation:

Step	Switch	LED	LED	Time/	Explanations/
	position	green	yellow	frequency	comments

1	N	on	flashes	4/s	In switch position "N" directed towards reflector.
					Reflector detected without function reserve.
	N	on	on	-	In switch position "N" directed towards reflector.
					Reflector detected with function reserve (recommended).
2	Т	off/on on	200 ms	The selection of a new switch position is indicated by the green LED going out for a short time.	
					This also applies to the selection of the other switch positions.
	Т	flashes	flashes	2.5 s	Slow alternating flashing: Teach-In process has been performed correctly .
					Max. duration of the Teach-In process: 2 s
	Т	flashes	flashes	8/s	Quick alternating flashing: Teach-In process has not been performed correctly . (e.g. receiver signal not sufficient, sensor not directed correctly towards reflector).
					Status is terminated by turning switch to position N.
3/1	1	on	on	-	Contrast detection 10 % is activated. (e.g. clean PET bottles filled with water)
3/2	II	on	on	-	Contrast detection 18 % is activated. (e.g. clear glass bottles)
3/3	III	on	on	-	Contrast detection 40 % is activated. (e.g. coloured glass or non-transparent materials)